

Micro Commercial Components



Micro Commercial Components 20736 Marilla Street Chatsworth CA 91311

Phone: (818) 701-4933 Fax: (818) 701-4939

1N4448WX

Features

- Lead Free Finish/RoHS Compliant ("P" Suffix designates RoHS Compliant. See ordering information)
- Fast Switching Speed
- Ultra Small Surface Mount Package
- For General Purpose Switching Applications
- High Conductance

Mechanical Data

- Case: SOD-323, Molded Plastic
- Polarity: Indicated by Cathode Band
- Epoxy meets UL 94 V-0 flammability rating
- Moisture Sensitivity Level 1
- Marking: T5

Maximum Ratings @ 25°C Unless Otherwise Specified

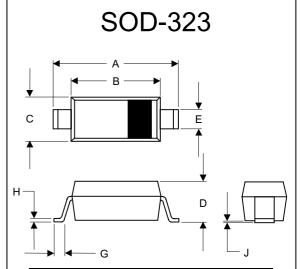
Characteristic	Symbol	Value	Unit
Non-Repetitive Peak Reverse Volt.	V _{RM}	100	V
Peak Repetitive Reverse Voltage	V_{RRM}		
Working Peak Reverse Voltage	V_{RWM}	75	V
DC Blocking Voltage	V_R		
RMS Reverse Voltage	V _{R(RMS)}	53	V
Forward Continuous Current(Note1)	I _{FM}	500	mA
Average Rectified Output Current	lo	250	mA
Non-Repetitive Peak @ t=1.0us	IFSM	4	Α
Forward Surge Current @ t=1.0s		2	Α
Power Dissipation(Note 1)	Pd	200	mW
Thermal Resistance(Note 1)	$R_{\theta JA}$	625	K/W
Operation/Storage Temp. Range	Тј, Тѕтс	-65 to +150	°C

Electrical Characteristics @ 25°C Unless Otherwise Specified

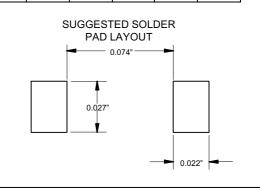
Charateristic	Symbol	Max	Unit	Test Cond.
		0.720		I _F =5.0mA
Maximum Forward	VFM	0.855	V	I _F =10mA
Voltage Drop		1		I _F =100mA
		1.25		I _F =150mA
Maximum Peak Reverse Current	lгм	2.5 50 30 25	uA uA uA nA	V _R =75V V _R =75V Tj=150°C V _R =25V Tj=150°C V _R =20V
Junction Capacitance	Cj	4	рF	V _R =0V, f=1.0MHz
Reverse Recovery Time	trr	4	ns	I _F =I _R =10mA, I _{rr} =0.1I _R , R _L =100 OHM

Notes: 1. Valid provided that terminals are kept at ambient temperature

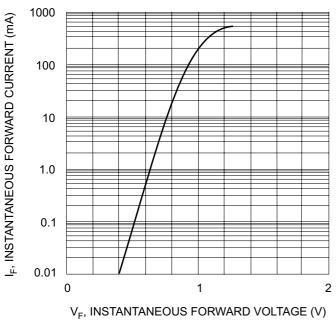
High Speed Switching Diode 200mW



	DIMENSIONS				
DIM	INCHES		MM		NOTE
	MIN	MAX	MIN	MAX	
Α	.090	.107	2.30	2.70	
В	.063	.071	1.60	1.80	
С	.045	.053	1.15	1.35	
D	.031	.045	0.80	1.15	
Е	.010	.016	0.25	0.40	
G	.004	.018	0.10	0.45	
Н	.004	.010	0.10	0.25	
J		.006		0.15	







1000 100 PREVAGE CURRENT (IA)

100 VR = 20V
100 100 200

10,000

NSTANTANEOUS FORWARD VOLTAGE (V) Fig. 1 Forward Characteristics

T_j, JUNCTION TEMPERATURE (°C) Fig. 2 Leakage Current vs Junction Temperature



Micro Commercial Components

Ordering Information:

Device	Packing
Part Number-TP	Tape&Reel: 3Kpcs/Reel

IMPORTANT NOTICE

Micro Commercial Components Corp. reserves the right to make changes without further notice to any product herein to make corrections, modifications, enhancements, improvements, or other changes. **Micro Commercial Components Corp.** does not assume any liability arising out of the application or use of any product described herein; neither does it convey any license under its patent rights, nor the rights of others. The user of products in such applications shall assume all risks of such use and will agree to hold **Micro Commercial Components Corp.** and all the companies whose products are represented on our website, harmless against all damages.

LIFE SUPPORT

MCC's products are not authorized for use as critical components in life support devices or systems without the express written approval of Micro Commercial Components Corporation.

CUSTOMER AWARENESS

Counterfeiting of semiconductor parts is a growing problem in the industry. Micro Commercial Components (MCC) is taking strong measures to protect ourselves and our customers from the proliferation of counterfeit parts. MCC strongly encourages customers to purchase MCC parts either directly from MCC or from Authorized MCC Distributors who are listed by country on our web page cited below. Products customers buy either from MCC directly or from Authorized MCC Distributors are genuine parts, have full traceability, meet MCC's quality standards for handling and storage. MCC will not provide any warranty coverage or other assistance for parts bought from Unauthorized Sources. MCC is committed to combat this global problem and encourage our customers to do their part in stopping this practice by buying direct or from authorized distributors.